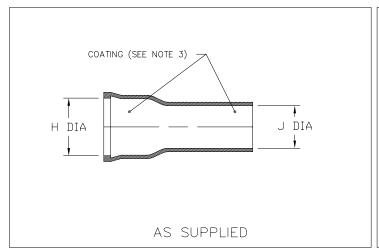
Molded Parts Specification Control Drawing

Part Number: 202F2XX-X-22

Description: Boot, Straight, With Lip

NOTES

- 1. All dimensions are in $\frac{\text{inches}}{[\text{millimeters}]}$
- 2. Dimensions appearing in table are as follows:
 - a As Supplied
 - b After Unrestricted Recovery
- 3. Coating is optional. As supplied dimensions appearing in table are for uncoated parts. When coating is added, entry diameters will be reduced by .06 max.
- 4. "S" & "T" dimensions apply to a minimum of 240° of the circumference.



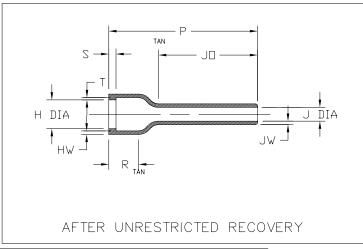
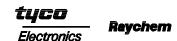


TABLE OF DIMENSIONS											
PART NUMBER	н		J		P	R	JO	HW	JW	S	Т
	Min	Max	Min	Max	±10%	±10%	±10%	+.06/03	±.03	06/03	±.03
	а	b	a	b	b	b	b	ь	ь	ь	b
202F211-x-22	<u>.94</u>	.39	<u>.68</u>	.26	3.00	.46	2.23	<u>.06</u>	<u>.06</u>	.06	.05
	[23,9]	[9,9]	[17,3]	[6,6]	[76,2]	[11,7]	[56,6]	[1,5]	[1,5]	[1,5]	[1,3]
202F221-X-22	1.07	<u>.52</u>	<u>.82</u>	.30	3.25	.48	2.36	.06	<u>.06</u>	.06	.05
	[27,2]	[13,2]	[20,8]	[7,6]	[82,5]	[12,2]	[59,9]	[1,5]	[1,5]	[1,5]	[1,3]
202F232-X-22	1.22	.73	.96	.35	3.50	.48	2.48	.07	.06	.07	.05
	[31,0]	[18,5]	[24,4]	[8,9]	[88,9]	[12,2]	[62,9]	[1,8]	[1,5]	[1,8]	[1,3]
202F242-X-22	1.40	.87	1.13	. <u>40</u>	4.00	.48	2.87	.07	<u>.06</u>	.07	.05
	[35,6]	[22,1]	[28,7]	[10,2]	[101,6]	[12,2]	[72,9]	[1,8]	[1,5]	[1,8]	[1,3]
202F253-X-22	1.53	1.11	1.24	.43	4.25	<u>.55</u>	2.85	.07	<u>.06</u>	.07	.07
	[38,9]	[28,2]	[31,5]	[10,9]	[107,9]	[14,0]	[72,4]	[1,8]	[1,5]	[1,8]	[1,8]
202F263-X-22	1.78	1.27	1.51	.50	4.50	<u>.60</u>	2.92	.07	.06	.07	.07
	[45,2]	[32,3]	[38,4]	[12,7]	[114,3]	[15,2]	[74,2]	[1,8]	[1,5]	[1,8]	[1,8]
202F274-X-22	2.03	1.62	1.79	.59	<u>4.65</u>	<u>.60</u>	2.86	<u>.07</u>	. <u>07</u>	<u>.07</u>	.07
	[51,6]	[41,1]	[45,5]	[15,0]	[118,1]	[15,2]	[72,6]	[1,8]	[1,8]	[1,8]	[1,8]



TYCO ELECTRONICS 300 CONSTITUTION DRIVE MENLO PARK, CALIFORNIA 94025 Revision: F
Date: 11/15/06

MP060147

Part Number :

202F2XX-X-22

Description: Boot, Straight, With Lip

If this document is printed it becomes uncontrolled. Check for the latest revision

Page 1 of 2

Molded Parts Specification Control Drawing

Part Number : 202F2XX-X-22

Description: Boot, Straight, With Lip

COMPATABILITY	/ CHART					
MATERIAL DASH NO.	MATERIAL DESCRIPTION	RT SPEC	COATING SLASH NO.	COATING S NO.	COATING DESCRIPTION	
-50	Flexible Viton	RT-1313	N/A			
-51	Flexible EPB	RT-1321	/86,/164,/180	S-1048; S-1124; S-1030	Adhesive	
-71	Flexible Polyolefin	RT-1316	/42,/86,/180	S-1017; S-1048; S-1030	Adhesive	
-770	NBCCS	RT-770 TYPE II	N/A			

ORDERING INFORMATION				
	202F2XX	_X	-22 /XXX	<u> </u>
Base part number				
Material dash number (See Compatability Chart)				
Modification number				
Adhesive slash number (If necessary, see Compatability Chart)				
Color Designator				

THIS DRAWING IS SUBJECT TO CHANGE WITHOUT NOTICE; CONSULT YOUR NEAREST FIELD REPRESENTATIVE FOR CURRENT REVISION

If this document is printed it becomes uncontrolled. Check for the latest revision

tyco Raychem **Electronics**

TYCO ELECTRONICS 300 CONSTITUTION DRIVE MENLO PARK, CALIFORNIA 94025 Revision: F

Part Number: 202F2XX-X-22

Date: 11/15/06

Description :

Boot, Straight, With Lip

MP060147

Page 2 of 2

Mouser Electronics

Authorized Distributor

Click to View Pricing, Inventory, Delivery & Lifecycle Information:

<u>TE Connectivity</u>: 202K132-25/42-0