
1.25mm Pitch Super Low profile Crimping Connector

DF14 Series



■Features

1. Super Low Profile

This is a connector special for right angle which has pursued a low profile on the board.

Board mounting height: 2.5mm

A signal can be fetched from the area where there is no board to board space. (Refer to fig.1)

Offset type is available.

Board mounting height: 1.6mm (Refer to fig.2)

2. Correspond to Automatic Mounting

The header has the vacuum mount face which enables the vacuum absorption and the automatic mounting by the embossed tape packaging. In addition, the tube packaging can be selected.

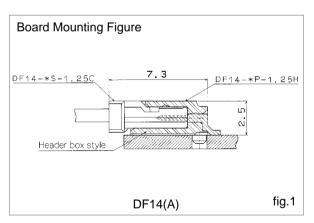
3. Four Wall Type Without Friction to Board by Socket

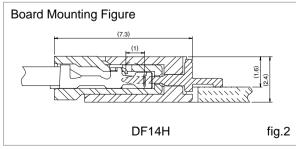
The header has the box structure to prevent from being twisted and has the perfect mis-insertion prevention method. Moreover the header has the wall on the board side and doesn't have any trouble resulted from the friction to board by socket.

In addition, the metal fitting is attached to prevent the solder peel.

■Applications

LCD, Note PC, Mobile Terminal Small business equipment, Video camera





■Product Specifications

Rating	Current rating	1A	Operating Temperature Range	-35 to +85°C (Note 1)	Storage Temperature Range	-10 to +60°C (Note 2)
ixauii	Voltage rating	150V AC	Operating Moisture Range	40 to 80%	Storage Moisture Range	40 to 70% (Note 2)

Item	Specification	Condition		
1. Insulation Resistance	500M ohms Min	100V DC		
2. Withstanding voltage	No flashover or insulation breakdown.	500V AC/1 minute		
3. Contact Resistance	30m ohms Max	100mA		
4. Insertion/Extraction Force	MIN0.15N (15gf), MAX3N (300gf)	Measure at the square steel pin of 0.3±0.002mm		
5. Vibration	No electrical discontinuity of 1 μ s or more	Frequency: 10 to 55 Hz, single amplitude of 0.75 mm, 2 hours in each of the 3 directions.		
6. Humidity (Steady state)	Contact resistance: 30m ohms Max Insulation resistance: 500M ohms Min	96 hours at temperature of 40°C and humidity of 90% to 95°		
7. Tammaratura Cuala	Contact resistance: 30m ohms Max Insulation resistance: 500M ohms Min	(-25°C: 30 minutes→5 to 35°C: 10 minutes→85°C: 30 minutes→		
7. Temperature Cycle	Contact resistance: 30th onlins Max Insulation resistance: 500M onlins Min	5 to 35°C: 10 minutes) 5 cycles		
8. Durability (Mating/un-mating)	Contact resistance: 30m ohms Max	Tin plating: 30 cycles Gold plating: 50 cycles		
O. Desistance to Coldering heat	No defermation of commonwest offerships newforms	Reflow: At the recommended temperature profile		
Resistance to Soldering heat	No deformation of components affecting performance.	Manual soldering: 300°C for 3 seconds		

Note 1: Includes temperature rise caused by current flow.

Note 2: The term "storage" refers to products stored for long period of time prior to mounting and use. Operating Temperature Range and Humidity range covers non conducting condition of installed connectors in storage, shipment or during transportation.

Note 3: Information contained in this catalog represents general requirements for this Series. Contact us for the drawings and specifications for a specific part number shown.

■Material

Product	Part	Material	Finish	Remarks
Crimping Socket	Insulator Polyamide		Beige	UL94V-0
Crimping Contact for Socket	Contact	Phosphor Copper	Tin-copper plated or gold plated	
	Insulator	Polyamide	Beige	UL94V-0
Pin Header	Contact	Brass	Tin-copper plated or gold plated	
	Fitting	Phosphor copper	Tin-copper plated	

■Ordering Information

Connector

DF 14 # - * S - 1.25 C


Series Name: DF14	Connector Type
Ø Blank: Standard, with boss	S: Single row socket
A: on-board, without boss	P: Single row pin header
H: offset	Contact Pitch: 1.25mm
Number of Contacts: 2 to 10, 15, 20, 25, 30	Contact Type
	C: Crimping socket
	H: Right angle SMT

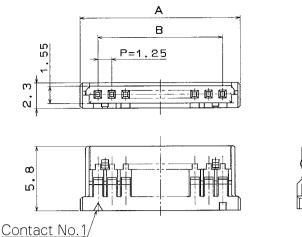
●Contact

DF14 - 2628 SCF A

Applicable cable size	Packaging Type
2628: AWG26 to 28	SCF: Socket contact/reel
3032: AWG30 to 32	Plating Type
	Blank: Tin plated
	A: Gold plated

■Crimping Socket







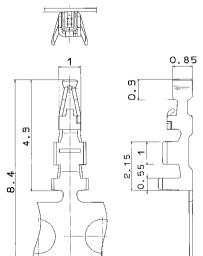
Unit: mm

Part Number	CL No.	Number of Contacts	Α	В	RoHS
DF14- 2S-1.25C	538-0005-8	2	4.45	1.25	
DF14- 3S-1.25C	538-0006-0	3	5.70	2.50	
DF14- 4S-1.25C	538-0007-3	4	6.95	3.75	
DF14- 5S-1.25C	538-0008-6	5	8.20	5.00	
DF14- 6S-1.25C	538-0009-9	6	9.45	6.25	
DF14- 7S-1.25C	538-0010-8	7	10.70	7.50	
DF14- 8S-1.25C	538-0011-0	8	11.95	8.75	Yes
DF14- 9S-1.25C	538-0013-6	9	13.20	10.00	
DF14-10S-1.25C	538-0014-9	10	14.45	11.25	
DF14-15S-1.25C	538-0054-3	15	20.70	17.50	
DF14-20S-1.25C	538-0059-7	20	26.95	23.75	
DF14-25S-1.25C	538-0064-7	25	33.20	30.00	
DF14-30S-1.25C	538-0012-3	30	39.45	36.25	

Note 1.The quantity is delivered per bag(100 pcs). If needed, please order the products per bag.

■Socket Crimping Contact

Part Number	CL No.	Packaging Type	Quantity	Finish	RoHS
DF14-2628SCF	538-0001-7-**	Reel		Tin plated	
DF14-3032SCF	538-0003-2-**	Reel	10.000	Till plateu	Yes
DF14-2628SCFA	538-0002-0-**	Reel	10,000	-,	
DF14-3032SCFA	538-0004-5-**	Reel		Gold plated	



Applicable Cable (Tin plating Annealed copper wire)

Recommended Cable

Conductor Size (Wire construction)	Jacket Diameter
AWG26(7 cores/0.16mm)	
AWG28(7 cores/0.127mm)	10 5 4 to 14 mm
AWG30(7 cores/0.1mm)	φ0.54 to φ1mm
AWG32(7 cores/0.08mm)	

●Strip	Length
---------------	--------

1.2 to 1.9mm

UL1571

Note:If other cables are used instead of the applicable cable, contact Hirose sales department.

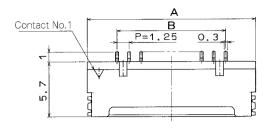
♠ Applicable Crimping Tool

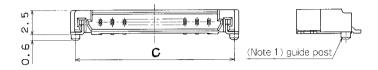
Type	Type Part Number		Applicable Contact		
A 1:	AP105-DF14-2628S	901-4548-1	DF14-2628SCF/SCFA		
Applicator	AP105-DF14-3032S	901-4544-0	DF14-3032SCF/SCFA		
Press Main Unit	CM-105	901-0005-4			
Manual Crimping Tool	DF14-2628/CR-HT	550-0261-1	DF14-2628SCF/SCFA		
Manual Crimping Tool	DF14-3032/CR-HT	550-0262-4	DF14-3032SCF/SCFA		

Note 1.If a trouble has occurred due to tools, which are not designated by Hirose, Hirose won't guarantee any product. Note 2.Use the reel contact sequentially cut for manual crimping tool.

■Right Angle Pin Header (SMT)

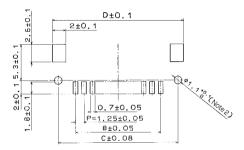






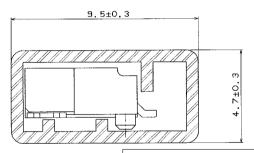
Note 1."Without boss" indicates the style with no boss.

● PCB mounting pattern



Note 2."Without boss" indicates that no hole is needed.

● Tube Packaging Dimensions



[Specific No.]-**,(**)

- (25): Tin-copper plated tube packaging
- (26): Tin-copper plated embossed tape packaging
- (55): Gold plated tube packaging
- (56): Gold plated embossed tape packaging

Unit: mm

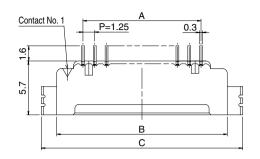
With bos	With boss		Without boss		А	В	С	D	Tube Packaging	RoHS
Part Number	CL No.	Part Number	CL No.	of Contacts	А	Б	C	D	Quantity	KUHS
DF14- 2P-1.25H(**)	538-0021-4-**	DF14A- 2P-1.25H(**)	538-0033-3-**	2	7.45	1.25	6.45	8.05	66	
DF14- 3P-1.25H(**)	538-0022-7-**	DF14A- 3P-1.25H(**)	538-0034-6-**	3	8.70	2.50	7.70	9.30	56	
DF14- 4P-1.25H(**)	538-0023-0-**	DF14A- 4P-1.25H(**)	538-0035-9-**	4	9.95	3.75	8.95	10.55	49	
DF14- 5P-1.25H(**)	538-0024-2-**	DF14A- 5P-1.25H(**)	538-0036-1-**	5	11.20	5.00	10.20	11.80	44	
DF14- 6P-1.25H(**)	538-0025-5-**	DF14A- 6P-1.25H(**)	538-0037-4-**	6	12.45	6.25	11.45	13.05	39	
DF14- 7P-1.25H(**)	538-0026-8-**	DF14A- 7P-1.25H(**)	538-0038-7-**	7	13.70	7.50	12.70	14.30	36	
DF14- 8P-1.25H(**)	538-0027-0-**	DF14A- 8P-1.25H(**)	538-0039-0-**	8	14.95	8.75	13.95	15.55	32	Yes
DF14- 9P-1.25H(**)	538-0028-3-**	DF14A- 9P-1.25H(**)	538-0040-9-**	9	16.20	10.00	15.20	16.80	30	
DF14-10P-1.25H(**)	538-0029-6-**	DF14A-10P-1.25H(**)	538-0041-1-**	10	17.45	11.25	16.45	18.05	28	
DF14-15P-1.25H(**)	538-0084-4-**	DF14A-15P-1.25H(**)	538-0114-3-**	15	23.70	17.50	22.70	24.30	20	
DF14-20P-1.25H(**)	538-0089-8-**	DF14A-20P-1.25H(**)	538-0119-7-**	20	29.95	23.75	28.95	30.55	16	
DF14-25P-1.25H(**)	538-0094-8-**	DF14A-25P-1.25H(**)	538-0124-7-**	25	36.20	30.00	35.20	36.80	13	
DF14-30P-1.25H(**)	538-0020-1-**	DF14A-30P-1.25H(**)	538-0045-2-**	30	42.45	36.25	41.45	43.05	11	

Note 1.Please order the tube packaging product, multiplying the packaging quantity (pcs.).

Note 2.Please order the embossed tape packaging product according to reel number. (1000 pcs./reel)

■Right Angle Pin Header (Offset, SMT)

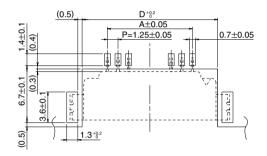








●PCB mounting pattern



[Specific No.]—**,(**)
(56): Gold plated embossed tape packaging

Unit: mm

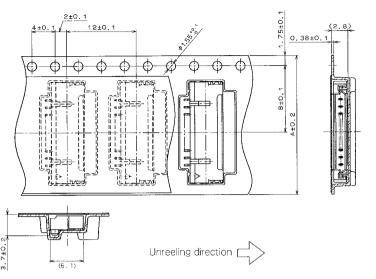
Part Number	CL No.	Number of Contacts	Α	В	С	D	RoHS
DF14H- 2P-1.25H(**)	538-0177-3-**	2	1.25	6.8	10.1	7.2	
DF14H-20P-1.25H(**)	538-0167-0-**	30	23.75	29.3	32.6	29.7	Yes
DF14H-30P-1.25H(**)	538-0188-0-**	30	36.25	41.8	45.1	42.2	

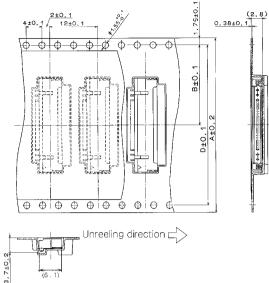
Note 1.Please order the embossed tape packaging product according to reel number. (1000 pcs./reel)

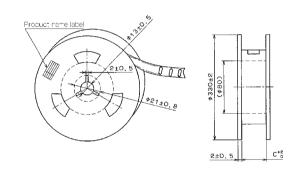
● Embossed Carrier Tape Dimensions (JIS-C-0806)

■ 2 to 10 Contacts

■ 15, 20, 25, 30 Contacts







Unit: mm

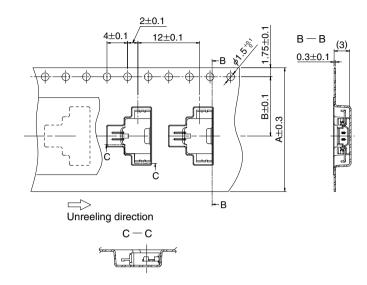
						OTHE. ITHIT
	Inserted Connector	Number of Contacts	А	В	С	D
	DF14/14A- 2P-1.25H	2	16	7.5	16.4	
	DF14/14A- 3P-1.25H	3	16	7.5	16.4	
	DF14/14A- 4P-1.25H	4	24	11.5	24.4	
	DF14/14A- 5P-1.25H	5	24	11.5	24.4	
	DF14/14A- 6P-1.25H	6	24	11.5	24.4	
	DF14/14A- 7P-1.25H	7	24	11.5	24.4	
	DF14/14A- 8P-1.25H	8	24	11.5	24.4	
	DF14/14A- 9P-1.25H	9	24	11.5	24.4	
	DF14/14A-10P-1.25H	10	24	11.5	24.4	
	DF14/14A-15P-1.25H	15	44	20.2	44.4	40.4
	DF14/14A-20P-1.25H	20	44	20.2	44.4	40.4
	DF14/14A-25P-1.25H	25	56	26.2	56.4	52.4
ĺ	DF14/14A-30P-1.25H	30	56	26.2	56.4	52.4

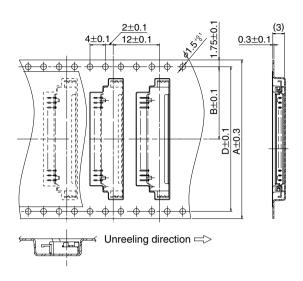
● Embossed Carrier Tape Dimensions (JIS-C-0806)

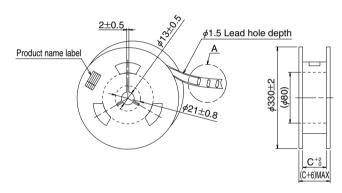
DF14H-*P- 1.25H

■ 2 Contacts

■ 20, 30 Contacts



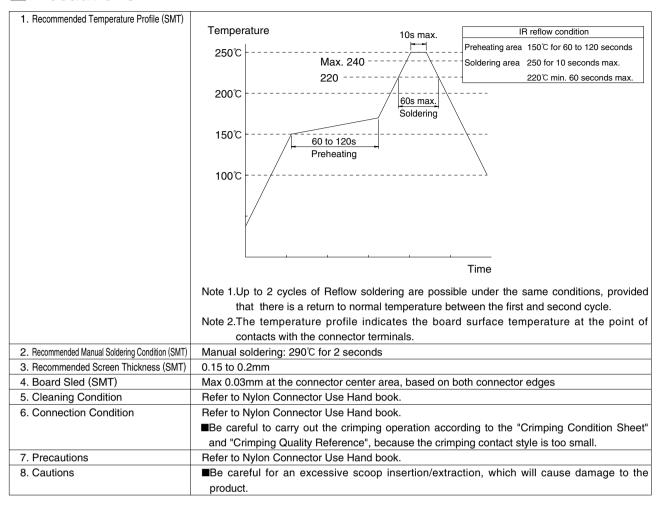




Unit: mm

Inserted Connector	Number of Contacts	А	В	С	D
DF14H- 2P-1.25H	2	24	11.5	24.4	
DF14H- 20P-1.25H	20	44	20.2	44.4	40.4
DF14H- 30P-1.25H	30	56	26.2	56.4	52.4

Precautions



Precautions

<Pre>⟨Precautions at Time of Insertion⟩

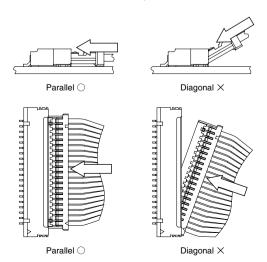
Handling

Method: Lightly grasping the base of the cable, press the connector with your finger and insert it.

Insertion Angle

[Caution] Do not insert at an angle of 30° or greater. Doing so will cause contact deformation or case damage.

Method: Insert with the connector parallel.



⟨Precautions at Time of Disconnection⟩

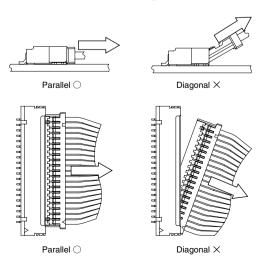
Handling

Method: Grasp the cable so that the entire cable is pulled evenly and pull it out.

Angle of Removal

[Caution] Do not remove at an angle of 30° or greater. Doing so will cause contact deformation or case damage.

Method: Remove with the connector parallel.



Mouser Electronics

Authorized Distributor

Click to View Pricing, Inventory, Delivery & Lifecycle Information:

Hirose Electric:

AP105-DF14-2628S DF14F-20P-1.25H(56) DF14-2628SCFA(43) DF14-3032/CR-HT(62) DF14-2628/CR-HT(61) DF14-2628/CR-HT(62) DF14-2628/CR-HT(63) DF14-2628/CR-HT(63) DF14-2628/CR-HT(63) DF14-2628/CR-HT(63) DF14-2628S(65) AP105-DF14-2628S(62) AP105-DF14-3032S(64) AP105-DF14-2628S(61) AP105-DF14-3032S(63) AP105-DF14-3032S(64) AP105-DF14-2628S(65) AP105-DF14-2628S(66) AP105-DF14-2628S(63) AP105-DF14-3032S(65) AP105-DF14-3032S(65) AP105-DF14-2628S(66) AP105-DF14-2628S(64) AP105-DF14-3032S(63) AP105-DF14-2628S-S AP105-DF14-3032S(66)