





(1.27 mm) .050"

SFSS, SFSST SERIES

GER EYE™ DISCRETE CABLE ASSEMBLY

SPECIFICATIONS

For complete specifications see www.samtec.com?SFSS or www.samtec.com?SFSST

Insulator Material: Black LCF **Contact Material:**

Plating:

Plating:
Au over 50 µ" (1.27 µm) Ni
Operating Temp Range:
-10 °C to +80 °C (PVC)
-40 °C to +125 °C (*Teflon®)
Voltage Rating:
275 VAC (PVC)
235 VAC (*Teflon®)
Wire:
28 or 30 AWG

28 or 30 AWG

RoHS Compliant: Yes

*DuPont™ Teflon® is a registered trademark of the E.I. du Pont de Nemours and Company or its affiliates.

Mates with:


(-SR & -DR requires -WT option)

-SR/-DR **APPLICATIONS**

When Mated to TFM-WT Terminal/Housing Retention

Min	(22.25 N) 5.0 lb
Max	(26.52 N) 5.96 lb
Avg	(24.34 N) 5.47 lb
Wire/Crimp Retention	
Min	(20.47 N) 4.6 lb

(36.49 N) 8.2 lb Max Avg (29.95 N) 6.73 lb



RECOGNITIONS

For complete scope of recognitions see www.samtec.com/quality



APPLICATION

-28C CABLE COLOR CODING	
PIN	COLOR
1	BROWN
2	RED
3	ORANGE
4	YELLOW
5	GREEN
6	VIOLET
7	GRAY
8	WHITE
9	BLACK
10	BLUE
ETC	REPEAT

ALSO AVAILABLE (MOQ Required)

- Other sizes
- · Locking feature for mating to the TFML Series
- · Color coded cable (*Teflon® N/A)
- · Other plating options

Contact Samtec.

For wiring option and pin position location information, refer to drawings on web.

Some lengths, styles and options are non-standard, non-returnable.

TYPE STRIP

POSITIONS **PER ROW**

-03. -04·05, –07. ·10. –15. 20. –25. 40. –50

SFSST = Single Row *Teflon® Cable

SFSS

= Single

Row

PVC Cable

(Standard sizes)

Teflon® cable is intended for crimp only. Contact Samtec for solderable cable applicators.

WIRE GAUGE

-28 28 AWG 28C = Color Coded Cable (SFSS only)

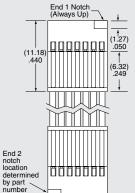
> -30= 30 AWG

PLATING OPTION

> -G= 10 µ" (0.25 µm) Gold on contact, Gold Flash on balance

No. of Positions x (1.27) .050 + (0.53) .021 www

(2.03)



-D-NUS

"XX.XX

ASSEMBLED

LENGTH

= Assembled Length in Inches (76.20 mm) 03.00" min. for –S end option (82.60 mm) 03.25" min. for D end option

(5.08)

·S = Single Ended

END

OPTION

–D = Double Ended

-SR = Single Ended Retention Latch (TFM -WT option required for mating)

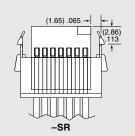
-DR = Double Ended **Retention Latch** (TFM-WT option required for mating)

END 2 **OPTION**

−D or −DR (End 1 Notch Up)

-NUS = Notch up, straight (Pin 1 to Pin N)

-NDS = Notch down, straight (Pin 1 to Pin 1)



Assembled Length ± (3.18) .125 SFSS or SFSST